PLCC2 SMD Top View Package LED SMP2-SUWD, SUPER WHITE



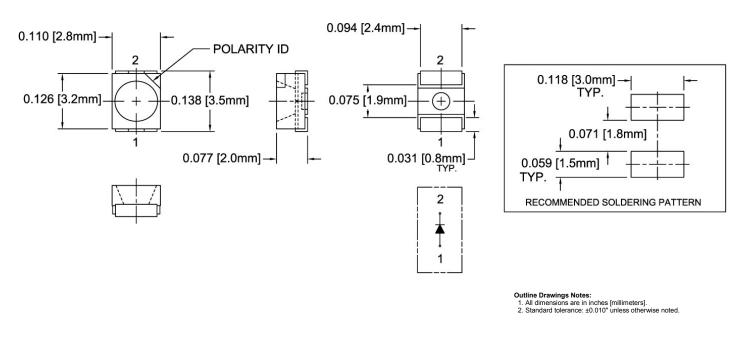
SMP2-SUWD

- Industry Standard PLCC2 Footprint
- Low Profile Package
- High Luminous Intensity
- Wide Viewing Angle
- High Power Efficiency

Bivar SMP2 LED is offered in an industry standard PLCC2 package with high luminous intensity and wide viewing angles. The miniature package is ideal for small scale applications such as illumination, general indication, and backlighting. Low power consumption and excellent long life reliability are suitable for battery powered equipment. The robust package is ideal for harsh working environments and can be used in clusters for high luminous applications. Wide variety of color and intensity combinations are available to meet any illumination needs. Bivar SMP2 LED is packaged in standard tape and reels for pick and place assemblies.

Part Number	Material	Emitted Color	Lumen Typ. mcd	Lens Color	Viewing Angle
SMP2-SUWD	InGaN/GaN	Super White	2650	Diffused	120°

Outline Dimensions





Bivar reserves the right to make changes at any time without notice



Absolute Maximum Ratings

 $T_A = 25^{\circ}C$ unless otherwise noted

Power Dissipation	80 mW
Continuous Forward Current	25 mA
Peak Forward Current ¹	100 mA
Reverse Voltage	5 V
Derating Linear From 25°C	0.4 mA/°C
Operating Temperature Range	-40 ~ +85°C
Storage Temperature Range	-40 ~ +100°C
Lead Soldering Temperature (1.6 mm from body) ²	260°C
Electrostatic Discharge (HBM)	2000 V

Notes: 1. 10% Duty Cycle, Pulse Width ≤ 0.1 msec.

2. Solder time less than 5 seconds at temperature extreme.

Electrical Characteristics

 $T_A = 25^{\circ}C \& I_F = 20 \text{ mA}$ unless otherwise noted

Emitting Color			Recommend Forward Current (mA)	Reverse Current (µA) V _R =5V	Chromaticity Coordinates (XY) ²	Luminous Intensity (mcd) ³		Viewing Angle 2 ⊖ ½ (deg)
	ТҮР	MAX	ТҮР	МАХ	ТҮР	MIN	ТҮР	ТҮР
Super White	3.2	4.0	20	10	X=0.30 , Y=0.30	2250	2650	120

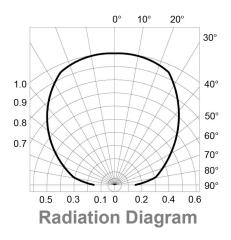
Notes: 1. Tolerance of Forward Voltage : ±0.05V.

2. Tolerance of Chromaticity Coordinates : ±0.02.

3. Tolerance of Luminous Intensity : ±15%.

Directivity Radiation

 $T_A = 25^{\circ}C$ unless otherwise noted



Bivar reserves the right to make changes at any time without notice.

PLCC2 SMD Top View Package LED SMP2-SUWD, SUPER WHITE



Typical Electrical / Optical Characteristics Curves

T_A = 25°C unless otherwise noted

Relative Spectrum Emission $I_{rel} = f(I)$, $T_A = 25^{\circ}C$, $I_F = 20$ mA V(I) = Standard eye response curve

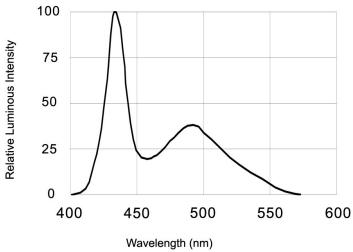
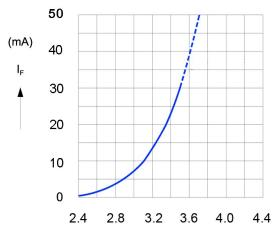


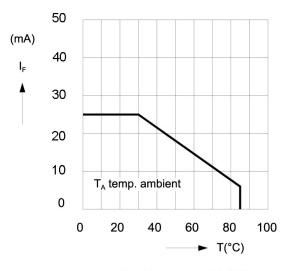
Fig.1 Relative Luminous Intensity vs. Wavelength

Forward Current $I_F = f(V_F)$ $T_A = 25^{\circ}C$



Forward Voltage (V) Fig.2 Forward Current vs. Forward Voltage

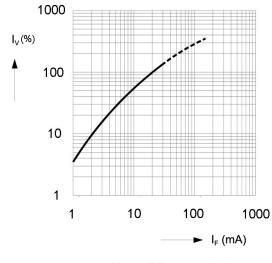
Ambient Temperature vs. Allowable Forward Current



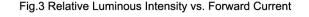
Ambient Temperature T_A (°C)

Fig.4 Forward Current vs. Ambient Temperature

Relative Luminous Intensity I_v/I_v (20 mA) = f (I_F) $T_A = 25^{\circ}C$



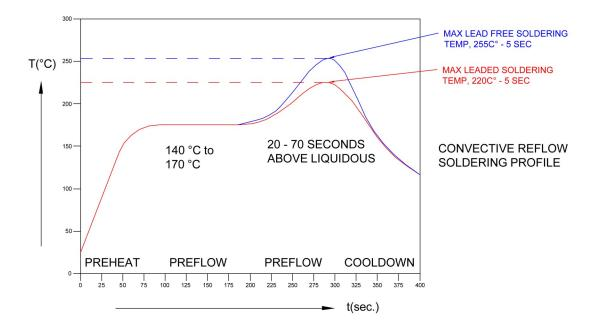
Forward Current I_F (mA)



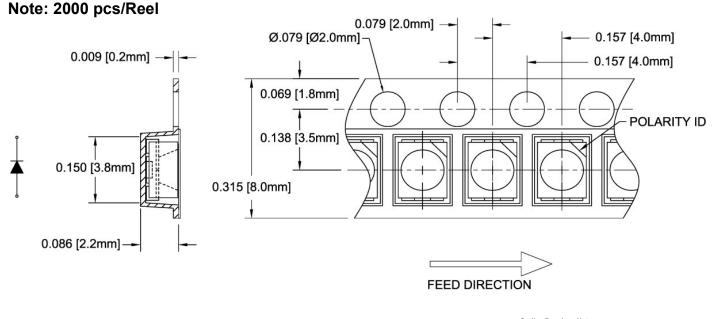
PLCC2 SMD Top View Package LED SMP2-SUWD, SUPER WHITE



Recommended Soldering Conditions



Tape and Reel Dimensions

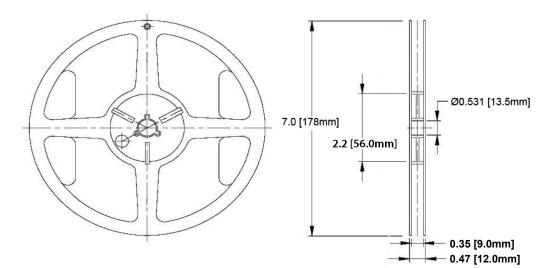


Outline Drawings Notes: 1. All dimensions are in inches [millimeters]. 2. Standard tolerance: ±0.010" unless otherwise noted.

Bivar reserves the right to make changes at any time without notice

PLCC2 SMD Top View Package LED SMP2-SUWD, SUPER WHITE





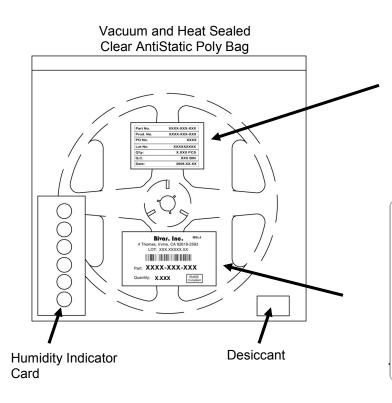
Outline Drawings Notes:

All dimensions are in inches [millimeters].
Standard tolerance unless otherwise noted: X.XXX ± 0.010"

X.XXX ± 0.010 X.X ± 0.1"

Packaging and Labeling Plan

Note: 1 Reel / Bag



Part No.	XXXX-XXX-XXX
Prod. No.	XXXX-XXX-XXX
PO No.	XXXX
Lot No.	XXXXXXXXX
Q'ty:	X.XXX PCS
Q.C.	XXX BIN
Date:	2008.XX.XX

Internal Quality Control Label

Bivar, Inc.	MSL4			
4 Thomas, Irvine, CA 92618	3-2593			
LOT: XXX.XXXXX.XX	K			
Part: XXXX-XXX-XXX				
Quantity: X.XXX	RoHS Compliant			

Bivar Standard Packaging Label

Bivar reserves the right to make changes at any time without notice.